
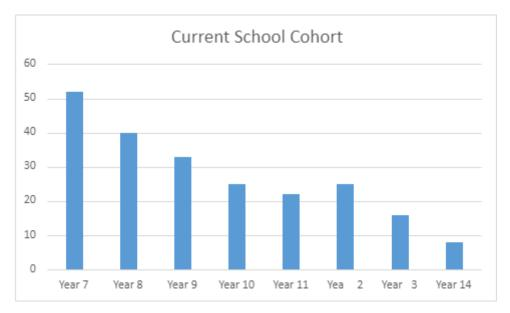
# Two Rivers High School Curriculum Progress

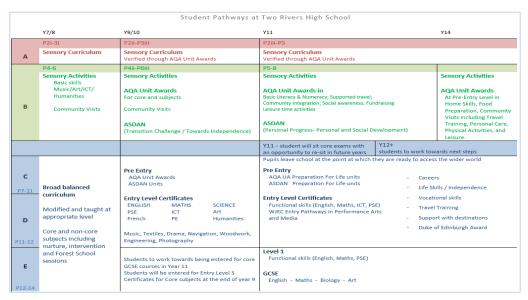


2021-22 End of year review

# 2021-22 School Cohort

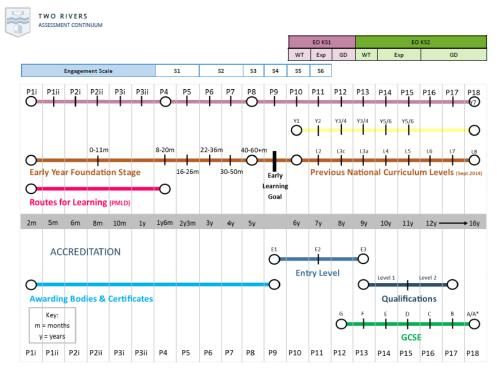


# **Curriculum Pathways & Progress**



Students follow one of five pathways during their time at Two Rivers. The school is divided into 4 strands Discoverers, Explorers, Adventurers and Pioneers. Students follow a curriculum within a strand, however, there is always potential for students to move between strands.

## How we measure progress



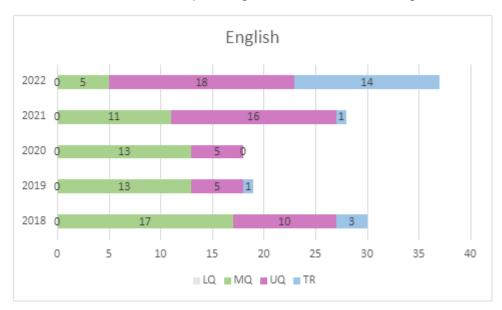
We measure progress through a combination of Progression Guidance and Wilson Stuart P-Levels

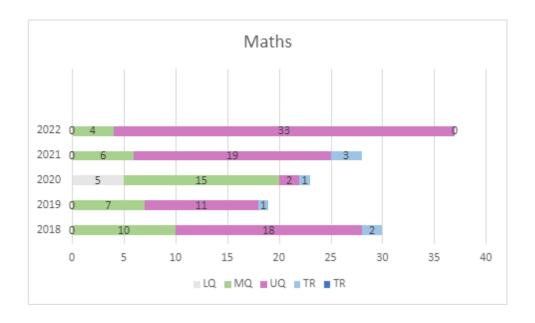
# YEAR 8 | Analysis

## **5 Year Trend**

The cohort consists of 40 students. There are 2 LAC students and 19 PP students.

3 students worked on the new Discoverer's Curriculum and are not included in the chart. The Discoverers curriculum does not use P or Entry Levels. This is new curriculum based on 6 key areas for our Discoverer students. The areas are divided into different branches depending on students EHCP targets.





# **Student Achievement Breakdown**

Based on the final progress tracking for English and Maths for all students at the end of Year 8. The charts highlight students who are Pupil Premium and also the 2 LAC students.

## **English**

|     | wer<br>artile | Medium<br>Quartile |     | Up<br>Qua | per<br>ırtile | TR target |     |  |
|-----|---------------|--------------------|-----|-----------|---------------|-----------|-----|--|
| No. | %             | No.                | %   | No.       | %             | No.       | %   |  |
| 0   | 0%            | 5                  | 15% | 18        | 49%           | 14        | 36% |  |

PPI - 19 pupils LAC - 2 pupil

## End of Year 8 Grade (English)

| WS P<br>Levels | 4 | 5 | 6 | 7 | 8   | 9     | 10    | 11         | 12  | 13           | 14  | 15  | 16 |
|----------------|---|---|---|---|-----|-------|-------|------------|-----|--------------|-----|-----|----|
| 4              |   |   |   |   |     |       | 1     |            |     |              |     |     |    |
| 5              |   |   |   |   |     |       |       |            |     |              |     |     |    |
| 6              |   |   |   |   | (1) | (1)   | 2     |            |     |              |     |     |    |
| 7              |   |   |   |   | (1) | 1 (2) | (5)   | (1)        |     |              |     |     |    |
| 8              |   |   |   |   | 1   | (1)   | 1 (1) | 1          | 1   |              |     |     |    |
| 9              |   |   |   |   |     |       | (1)   | (1)<br>(1) |     | 1            | (1) |     |    |
| 10             |   |   |   |   |     |       |       | (1)        | (1) |              |     | (1) |    |
| 11             |   |   |   |   |     |       |       |            |     | (1)<br>(1) 2 |     |     |    |
| 12             |   |   |   |   |     |       |       |            |     | 1            |     | 3   |    |
| 13             |   |   |   |   |     |       |       |            |     |              |     |     |    |
| 14             |   |   |   |   |     |       |       |            |     |              |     |     |    |
| 15             |   |   |   |   |     |       |       |            |     |              |     |     |    |

#### **Maths**

|     | Lower<br>Quartile |     | Medium<br>Quartile |     | Upper<br>Quartile |     | arget |
|-----|-------------------|-----|--------------------|-----|-------------------|-----|-------|
| No. | %                 | No. | %                  | No. | %                 | No. | %     |
| 0   | 0%                | 3   | 8%                 | 32  | 86%               | 2   | 6%    |

PPI - 19 pupils LAC - 2 pupil

End of Year 8 Level (Maths)

|                |   |   |   |       | i oai o | LOVOI    | iviatio |       |       |      |    |     |    |
|----------------|---|---|---|-------|---------|----------|---------|-------|-------|------|----|-----|----|
| WS P<br>Levels | 4 | 5 | 6 | 7     | 8       | 9        | 10      | 11    | 12    | 13   | 14 | 15  | 16 |
| 4              |   | 1 |   |       |         |          |         |       |       |      |    |     |    |
| 5              |   |   |   |       |         |          |         |       |       |      |    |     |    |
| 6              |   |   |   | 2 (1) |         |          |         |       |       |      |    |     |    |
| 7              |   |   |   |       | (1)     | 1<br>(4) | (2)     |       |       |      |    |     |    |
| 8              |   |   |   |       |         | 1 (1)    | 3 (2)   |       |       |      |    |     |    |
| 9              |   |   |   |       |         |          | (1)     | 3 (5) |       |      |    |     |    |
| 10             |   |   |   |       |         |          |         |       | 1 (1) |      |    |     |    |
| 11             |   |   |   |       |         |          |         |       |       | 2(2) |    |     |    |
| 12             |   |   |   |       |         |          |         |       |       |      | 2  | (1) |    |
| 13             |   |   |   |       |         |          |         |       |       |      |    |     |    |
| 14             |   |   |   |       |         |          |         |       |       |      |    |     | 2  |
| 15             |   |   |   | ·     |         |          |         | ·     |       |      | ·  |     |    |

The overall progress in Maths and English is very pleasing with the majority of students working in the Upper Quartile. In English, we have invested in the Twinkl phonics program to support learners with their reading. The targeted students have completed one full term of phonics support.

Prior Kev Stage 2 Level

## Year 8 English and Maths Breakdown

|        |     |        | <u>E</u> | nglish  |             |       | <u>M</u> | aths_    |        |
|--------|-----|--------|----------|---------|-------------|-------|----------|----------|--------|
| Groups | No. | L      | On       | Above   | TR-tgt      | L     | On       | Above    | TR-tgt |
|        |     |        |          |         | 14          |       |          |          |        |
| All    | 37  | 0(0%)  | 5(15%)   | 18(49%) | (36%)       | 0(0%) | 3(8%)    | 32(86%)  | 2(6%)  |
|        |     | 0/00/) | 4 (00()  | 0/070/) | 3           | 0/00/ | 4 (00 () | 4 (000() | 0(00() |
| Girls  | 12  | 0(0%)  | 1(8%)    | 8(67%)  | (25%)       | 0(0%) | 1(8%)    | 1(92%)   | 0(0%)  |
| Boys   | 35  | 0(0%)  | 4(11%)   | 20(57%) | 11<br>(31%) | 0(0%) | 2(6%)    | 31(88%)  | 2(6%)  |
|        |     | - ( /  | ( ' ' )  | 2       | 1           | - ( / | (2)      | (32.7)   | 1(     |
| Ethnic | 4   | 0(0%)  | 1(25%)   | (50%)   | (25%)       | 0(0%) | 1(25%)   | 2(50%)   | 25%)   |
| CLA    | 2   | 0(0%)  | 0(0%)    | 2(100%) | 0(0%)       | 0(0%) | 0(0%)    | 2(100%)  | 0(0%)  |
|        |     |        |          |         | 9           |       |          |          | 2      |
| PP     | 19  | 0(0%)  | 3(16%)   | 7(37%)  | (47%)       | 0(0%) | 2(11%)   | 15(78%)  | (11%)  |
|        |     | _,_,   | - 4      |         | 5           | - 4   | 1        |          | - 4 4  |
| Non-PP | 18  | 0(0%)  | 2(11%)   | 11(61%) | (28%)       | 0(0%) | (5%)     | 17(95%)  | 0(0%)  |
| MLD    | 8   | 0(0%)  | 0(0%)    | 5(63%)  | 3<br>(27%)  | 0(0%) | 1(13%)   | 7(87%)   | 0(0%)  |
|        |     | ,      | ,        | ,       | 3           | , ,   |          | ,        | ,      |
| SLD    | 6   | 0(0%)  | 0(0%)    | 3 (50%) | (50%)       | 0(0%) | 0(0%)    | 6(100%)  | 0(0%)  |
| PD     | 0   | 0(0%)  | 0(0%)    | 0 (0%)  | 0(0%)       | 0(0%) | 0(0%)    | 0(0%)    | 0(0%)  |
|        |     |        |          |         | 1           |       |          |          |        |
| SLCN   | 4   | 0(0%)  | 0(0%)    | 3 (75%) | (25%)       | 0(0%) | 1(25%)   | 3(75%)   | 0(0%)  |
| SEMH   | 3   | 0(0%)  | 1(33%)   | 2(67%)  | 0(0%)       | 0(0%) | 0(0%)    | 3(100%)  | 0(0%)  |
| 4.05   |     | 0/00/  | 4        | 6/600/  | E(000)      | 0/00/ | 0(00()   | 40/070/  | 2      |
| ASD    | 15  | 0(0%)  | (27%)    | 6(60%)  | 5(33%)      | 0(0%) | 0(0%)    | 13(87%)  | (13%)  |
| отн    | 1   | 0(0%)  | 0(0%)    | 1(100%) | 0(0%)       | 0(0%) | 0(0%)    | 1(1000%) | 0(0%)  |

The table above summarised the attainment of the various groups within the Y8 cohort.

The cohort is split roughly 50% Pupil Premium and 50% Non-Pupil Premium. In English, our Pupil Premium students are performing better and achieving their Two Rivers target. In Maths, the majority of both groups are working at above their targets.

## **Years 9 and 10**

In year 9 and 10 students normally complete AQA Step-Up to English or AQA Unit Awards. In Maths, students complete the AQA Entry Level Certificate.

# AQA Step-Up English exam entries July 2022 (PP)

|         | Silver Award | Gold Award |
|---------|--------------|------------|
| Year 9  | 5 (5)        | None       |
| Year 10 | (1)          | (2)        |

## AQA ELC Maths exam entries July 2022 (PP)

|         | Entry Level 1 | Entry Level 2 | Entry Level 3 |
|---------|---------------|---------------|---------------|
| Year 9  |               |               | 2             |
| Year 10 | (1)           | 4 (6)         | (5)           |

# AQA ELC Science exam entries July 2022 (PP)

|         | Entry Level 1 | Entry Level 2 | Entry Level 3 |
|---------|---------------|---------------|---------------|
| Year 9  |               |               |               |
| Year 10 | (5)           | 2 (4)         |               |

# OCR ELC PE exam entries July 2022 (PP)

|         | Entry Level 1 | Entry Level 2 | Entry Level 3 |
|---------|---------------|---------------|---------------|
| Year 9  |               | 6 (3)         | 2 (1)         |
| Year 10 | (1)           | 1 (5)         | 2 (5)         |

#### Years 11-14 - Pioneers

Most Students in year 11<sup>+</sup> work towards accredited courses which provide DfE point score equivalents. The majority of points that can be earned will be done so during year 10 and 11.

Some qualifications that gain point scores will continue into year 12, 13 and even 14 such as Level 1 courses in English and Maths. but many courses in the Pioneer strand will demonstrate the breadth of knowledge such as gaining WJEC Pathways, Leadership skills, Duke of Edinburgh and Unit awards.

This year we are running 5 GCSE courses in English, Maths, Art, Biology and Physics.

Students who stay to year 14 are often students who work towards Unit Awards in life skills or vocational and are, at present, unable to gain point scores which explains why by year 13 and 14 less students are maintaining above expected progress in their accredited scores.

Progress in the Pioneer strand is measure against a combination of the Progression Guidance tables which measure points scores and the Wilson Stuart KS2-4 Expectations

# AQA GCSE English – breakdown of grades by year group PP LAC

|         | Grade 1 | Grade 2 | Grade 3 | Grade 4 | Grade 5 |
|---------|---------|---------|---------|---------|---------|
| Year 11 | 1 (1)   | 1 (2)   | 2       |         |         |
| Year 12 | 1       | 6       | 2       | 1       | 1       |
| Year 13 | 1       | 1 (1)   |         |         |         |

# AQA GCSE Maths – breakdown of grades by year group

|         | Grade 1 | Grade 2 | Grade 3 | Grade 4 | Grade 5 |
|---------|---------|---------|---------|---------|---------|
| Year 11 | 1 (1)   | 1       | 2 (1)   |         |         |
| Year 12 |         | 2       | 2       | 1       |         |
| Year 13 | 1       | 1       |         |         |         |

## AQA GCSE Biology – breakdown of grades by year group

|         | Grade 1 | Grade 2 | Grade 3 | Grade 4 | Grade 5 |
|---------|---------|---------|---------|---------|---------|
| Year 11 |         |         | 1       |         |         |
| Year 12 | 2       | 2       | 3       |         |         |

# AQA GCSE Physics- breakdown of grades by year group

|         | Grade 1 | Grade 2 | Grade 3 | Grade 4 | Grade 5 |
|---------|---------|---------|---------|---------|---------|
| Year 11 |         |         |         |         |         |
| Year 12 |         |         | 1       |         | 1       |
| Year 13 |         | 1       |         |         |         |

## AQA GCSE Art - breakdown of grades by year group

|         | Grade 1 | Grade 2 | Grade 3 | Grade 4 | Grade 5 | Grade 6 |
|---------|---------|---------|---------|---------|---------|---------|
| Year 11 |         |         |         |         | 1       |         |
| Year 12 |         |         | 3       |         |         | 1       |

## **Additional qualifcations**

Functional Skills - English

Entry Level – Edexcel

Level 1 and 2 - AQA

| EL1 | EL2 | EL3 | L1 | L2 |
|-----|-----|-----|----|----|
| 0   | 2   | 5   | 5  | 0  |

## **Functional Skills – Maths**

**Entry Level – Edexcel** 

Level 1 and 2 - AQA

| EL1 | EL2 | EL3 | L1 | L2 |
|-----|-----|-----|----|----|
| 1   | 2   | 5   | 6  | 1  |

# Foundation subjects:

WJEC Art 3 Entry Level 2 and 2 Entry Level 3 grades

WJEC Drama 16 Entry Level 2 and 12 Entry Level 3 awards

Over 100 AQA Unit Awards

# **Future targets:**

- To introduce GCSE History in September 2022
- To complete more elements of the WJEC pathways in specialised subjects
- Staff to identify targets for GCSE subjects to improve number of 4 and 5 grades
- Further attendance at exam board CPD